2015

CREATIVE WORKERS & CREATIVE INDUSTRIES

Creativity at Work: Creative North Carolina



Data from EMSI, Economic Modeling Specialists Intl. through Creative Vitality Suite, a product of WESTAF, Western States Arts Federation for the North Carolina Arts Council

There are 2 ways to measure North Carolina's Creative Workforce:









North Carolina has 153,216 total creative workers within all of its industries.



North Carolina has 189,030 total workers within the creative industries, which is more than 3% of the state's workforce.



Creative Industries

There are a wide range of creative occupations that are included when measuring North Carolina's (NC) creative workers.

A few of the occupations:




Now let's look at how many workers are in Creative Industries.



North Carolina's creative industries create jobs in other industries, referred to as indirect jobs. Indirect jobs and jobs within the creative industries are responsible for 381,974 jobs. This figure represents over 6% of the state's workforce.





Creative Industry Jobs

There are different types of creative industries.

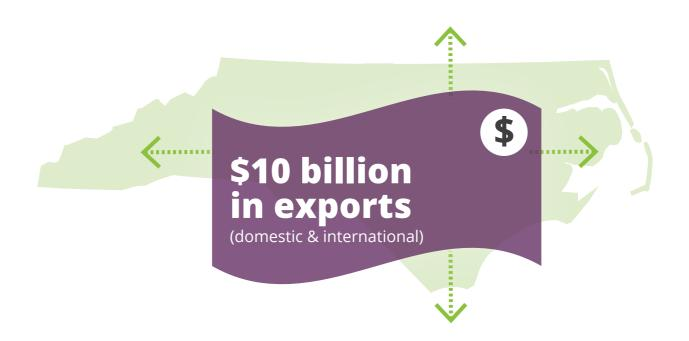
*Independent Artists, Writers & Performers/Theater, Dance & Music companies have the third greatest number of creative sector jobs.

Publishing & Printing	newspapers, books, software, lithographers	39,300
Entertainment & Information	film, television, radio, advertising	37,192
Artists*	theaters, dance, music, writers	35,138
Design Services	architects, designers, photographers	30,045
Retail	jewelers, book stores, art dealers, florists	21,866
Community Services	libraries, museums, fine arts schools, arts councils	14,072
Design Manufacturing	pottery, jewelry, musical instruments, woodwork	11,417

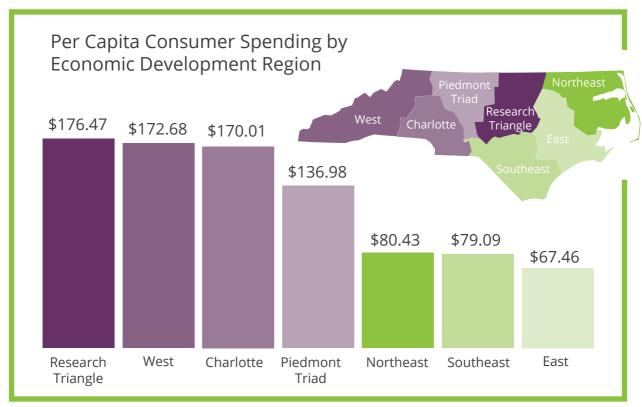
North Carolina's creative industries produced \$26 billion in revenues.



North Carolina's creative industries produced over \$10 billion in exports.



A select group of consumer oriented industries* generates average sales of \$142 per person. More than half of this spending is at art galleries and purchases from individual artists.



^{*} The selected industries include sales in photography, music, book and record stores as well as art gallery and individual artist sales and performing arts participation.

Different ways to measure North Carolina's creative workforce

5,662,407Total North
Carolina
Workforce

Workers



189,030 All workers in the creative industries





153,216Creative workers in all industries

Industry



381,974
Creative Industry
Direct & Indirect Jobs

Nonprofit



71, 977Nonprofit Arts and Culture FTE Jobs





