

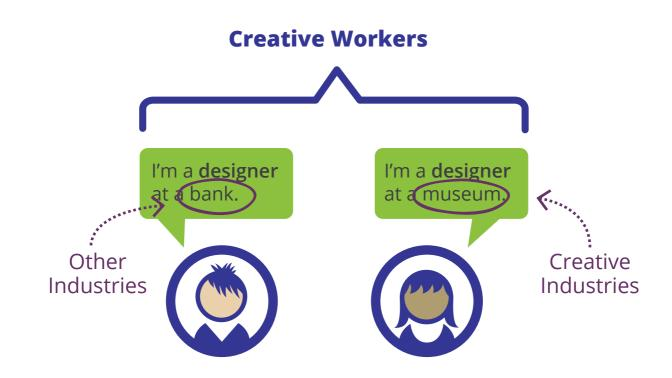
Data from EMSI, Economic Modeling Specialists Intl. through the WESTAF, Western States Arts Federation for the North Carolina Arts Council

### There are 2 ways to measure North Carolina's Creative Workforce:



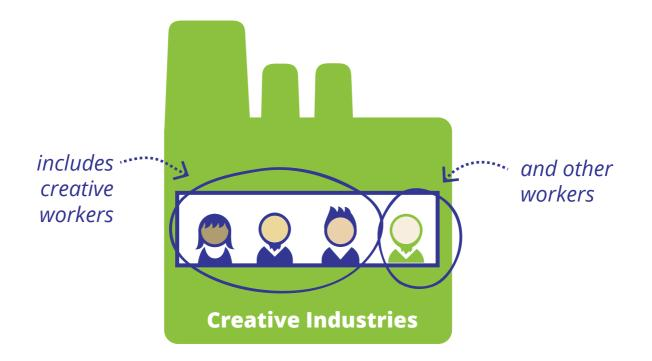


# North Carolina has 143,730 total creative workers within all of its industries.





North Carolina has 174,787 total workers within the creative industries, which is more than 3% of the state's workforce.





There are a wide range of creative occupations that are included when measuring North Carolina's (NC) creative workers. A few of the occupations:



12,771 Musicians and Singers

11,228 Graphic Designers


**10,741** Writers and Authors

- **6,068** Public Relations Specialists
- 4,650 Librarians
- 4,602 Editors
- 4,318 Multimedia Artists & Animators

4,183 Architects except landscape & naval

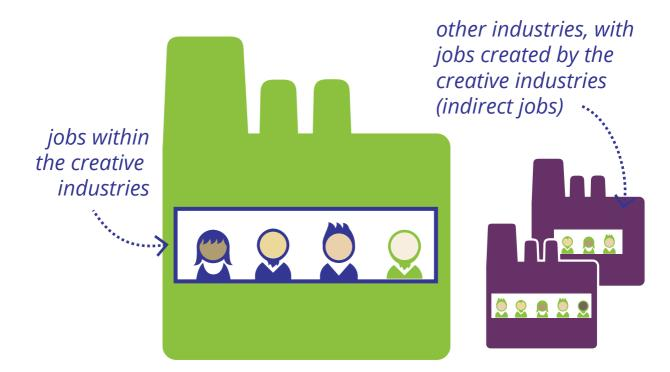
3,935 Art Directors

### Now let's look at how many workers are in Creative Industries.





North Carolina's creative industries create jobs in other industries, referred to as indirect jobs. Indirect jobs and jobs within the creative industries are responsible for 336,284 jobs. This figure represents over 6% of the state's workforce.





### There are different types of creative industries.

Publishing & Printing	newspapers, books, software, lithographers	35,477
Entertainment & Information	film, television, radio, advertising	34,568
Artists*	theaters, dance, music, writers	33,342
Design Services	architects, designers, photographers	27,885
Retail	jewelers, book stores, art dealers, florists	20,656
Community Services	libraries, museums, fine arts schools, arts councils	12,437
Design Manufacturing	pottery, jewelry, musical instruments, woodwork	10,422



# North Carolina's creative industries produced \$22.7 billion in revenues.



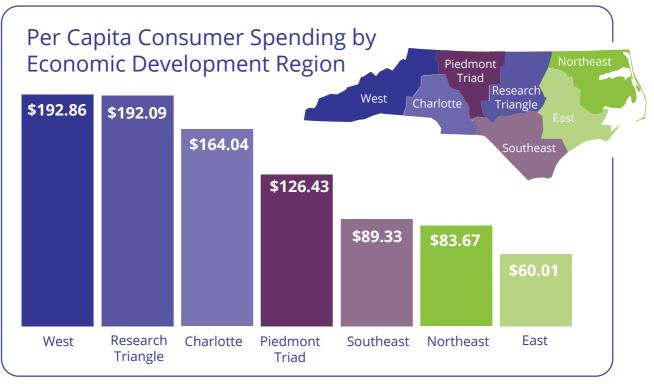


# North Carolina's creative industries produced over \$9 billion in exports.





A select group of consumer oriented industries\* generates average sales of more than \$144 per person. More than half of this spending is at art galleries and purchases from individual artists.



\* The selected industries include sales in photography, music, book and record stores as well as art gallery and individual artist sales and performing arts participation.

5,466,216 Total North Carolina Workforce

#### Different ways to measure North Carolina's creative workforce

